


ZTE Grand S Headphone Jack Replacement

Replace the headphone jack on your ZTE Grand S.

Written By: lee




INTRODUCTION

Use this guide to replace the headphone jack on your ZTE Grand S.

TOOLS:


- iFixit Opening Tools (1)
- Pro Tech Toolkit (1)

Step 1 — Opening the case



- Using a plastic opening took, work your way around the phone to gently separate the case from the phone
- Do not force anything; be gentle

Step 2 — Remove the earphone



 Using a pair of tweezers, gently remove the earphone outlet from its slot

To reassemble your device, follow these instructions in reverse order.